
2024/2025

Intrigue® GAS COLLECTION





Intrigue® GAS COLLECTION Intrigue® 42 with birch logs, brick interior finish and Craftsmen Burnished Copper decorative front. Featuring the Ambiance® Rough Sawn Mantel in Golden Finish

-) Largest fire viewing area in its class.
- Trusted, safe and reliable radiant heat for your home.
-) Provides comfort and peaceful ambiance.
- Customize the looks with premium decorative fronts.
- Covered by the best warranty in the industry!



FLEXIBLE FINANCING

Most Ambiance® Authorized Dealers offer advantageous & flexible financing solutions.

To apply online, visit united-buyers-group.com/financing-program



FEATURES

INTRIGUE® 42

AN EXCEPTIONAL FIRE

Any gas fire, when well-engineered looks great. But once you discover the Intrigue®'s fire, you will find no equal in the industry! The glowing embers are positioned below the log set. We've reproduced the look of a real wood fire to a degree never achieved before using gas. The gorgeous flame matches the look of much larger BTU-rated fireplaces on the market but in turn consumes less gas in the process, providing you with incredible enjoyment while performing more economically than other fireplaces.

- 12-piece hand carved high definition log set in your choice of oak or birch finish.
- Fan system included

HEATING COMFORT

The Intrigue[®] combines radiant and convection heat providing you with one of the most efficient fireplaces on the market, it will warm your heart as well as your home.

- · Ambient light included
- · Ecotel Full Function Remote included



INTERIOR FINISHES



Matte Black Finish



Tinted Mirrored Glass Finish



Brick Finish



Ledge Stone Finish



Grooved Finish



All interior linings also available with Birch Logs





FEATURES

INTRIGUE® 36

THE RIGHT BALANCE!

Typical mid-size fireplaces are either too shallow or way too deep. Shallow fireplaces offer very little flame and deeper fireplaces take too much space into the room. The Intrigue® 36 has the right balance!

Offering 2 inches more depth than most other fireplaces, the flame becomes much more appealing and relaxing. Still, the required depth to install it remains under 19", which makes it perfect for renovation projects as well as new construction.

- 7-piece hand carved high definition log set in your choice of oak or birch finish
- Fan system included on IPI, Optional with MV.

HEATING COMFORT

The Intrigue[®] combines radiant and convection heat providing you with one of the most efficient fireplaces on the market, it will warm your heart as well as your home.

- Ambient lights included on IPI, N/A on MV.
- · Ecotel Full Function Remote included



INTERIOR FINISHES



Matte Black Finish



Tinted Mirrored Glass Finish



Brick Finish




Ledge Stone Finish



Grooved Finish



All interior linings also available with Birch Logs





DECORATIVE FRONTS

INTRIGUE® 36





Craftsmen

Modern



Old World

DECORATIVE FRONTS FINISHES




Charcoal



Textured Black



Burnished Copper



Oil Rubbed Bronze

ANODIZED FINISHES

(Ror the small trim on Modern fronts only)



Brite Copper



Brite Nickel




Brushed Brass

INTRIGUE® 42







Modern

Old World



NON-COMBUSTIBLE MANTELS

1PIECE



Live Edge Timber / Golden



Hewn Mortise Beam / Golden



Rough Sawn Beam / Golden



Sawmill Slab Mantel / Rustic pine



Limestone / Indiana Gray



DIMENSIONS 60"W x 8"D x 7"H

72"W x 8"D x 7"H

60"W x 7"D x 6,5"H 72"W x 7"D x 6,5"H

Vintage Timber / Golden

DESCRIPTION

Live Edge Timber 5' Live Edge Timber 6'

Hewn Mortise Beam 5'

Hewn Mortise Beam 6'

DESCRIPTION	DIMENSIONS
Rough Sawn Beam 5′	60"W x 8"D x 8"H
Rough Sawn Beam 6'	72"W x 8"D x 8"H
Sawmill Slab Mantel 4'	48"W x 8,25"D x 4"H
Sawmill Slab Mantel 5'	60"W x 8,25"D x 4"H
Sawmill Slah Mantel 6'	72"W x 8.25"D x 4"H

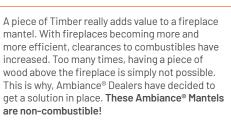
DESCRIPTION	DIMENSIONS
Rough Sawn Beam 5′	60"W x 8"D x 8"H
Rough Sawn Beam 6′	72"W x 8"D x 8"H
Sawmill Slab Mantel 4′	48"W x 8,25"D x 4"H
Sawmill Slab Mantel 5′	60"W x 8,25"D x 4"H
Sawmill Slab Mantel 6′	72"W x 8,25"D x 4"H

	DESCRIPTION	DIMENSIONS
	Limestone 5'	60"W x 8"D x 7"H
	Limestone 6'	72"W x 8"D x 7"H
-	Vintage Timber 4′	48"W x 6"D x 5,75"H
-	Vintage Timber 5′	60"W x 6"D x 5,75"H
-	Vintage Timber 6′	72"W x 6"D x 5,75"H

3-PIECE MANTELS













Storm Grey Mahogany



Storm Grey

Mahogany





Storm Grey

Classic Cedar







Seasoned Teak Walnut





Tennessee Beige





Storm Grey

Golden

Mahogany

3-PIECE MANTEL FINISHES







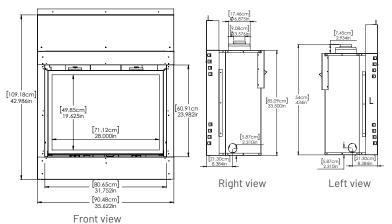
Mahogany

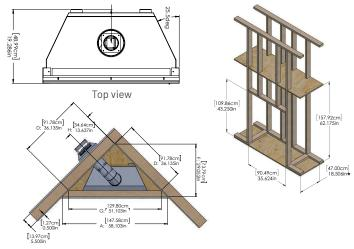
Storm Grey



TECHNICAL SPECIFICATIONS

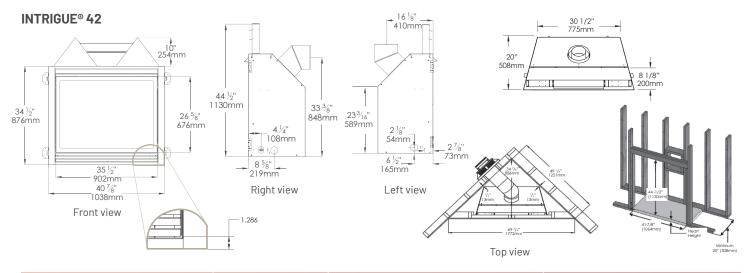
INTRIGUE® 36





BTU EFFICIENCY					VENTIN	NG .	GLASS				
Max NG	Max LP	Min NG	Min LP	Energuide	Steady State	Туре	Max. Height	In & Out Diameter	Туре	Dimensions	Area sq in
27,000	27,000	19,000	21,000	71.13%	75.73%	Direct	35 feet	4" & 7"	Pure vision Robax	28" x 19.63"	550

DIMENSIONS			FRAMING DIMENSIONS			BLOWIN	IG	MANTEL SHELF CLEARANCES
Height	Depth	Width	Height	Depth	Width	Туре	CFM	6-inch shelf
33.5″	19.3″	35.6"	43.25"	18.5"	35.63"	Variable speed	150	18.25″



	ВТ	TU U		EFFIC	IENCY		VENTII	NG	C	GLASS	
Max NG	Max PG	Min NG	Min PG	Energuide	Steady State	Type	Max. Height	In & Out Diameter	Туре	Dimensions	Area sq in
39,500	39,500	18,500	18,500	70.9%	75.5%	Directe	50 pieds	5" & 8"	Pure vision Robax	26" x 35"	910

	DIMENSIONS			MINIMUM FRAMING DIMENSIONS			1G	MANTEL SHELF CLEARANCES
Height	Depth	Width	Height	Depth	Width	Туре	PCM	9-inch shelf
34.5"	20"	40.875"	44.5"	20"	41.875"	Variable speed	150	12.5″

WHY CHOOSE AMBIANCE®?

Ambiance® transforms a house into a home!

Ambiance® products will add elegance, peace of mind and comfort to the Soul of your home. All Ambiance® products are carefully selected and designed with your family in mind, to enrich the areas of your home where memories and life take place. The best quality and innovation are shown in the enhanced details and features that add a little «je ne sais quoi» in our Ambiance® designs.

Who are our designers? They are a network of over 300 Hearth & BBQ authorized members from coast to coast covering both Canada and USA. From Alaska to Québec and from Florida to California, they know what it takes to warm up your life and use their real-world experience to design quality and innovative products for your home.

Who can sell the Ambiance® products? Only our selected authorized dealers who are local professionals and who understand your local codes and standards.

A house needs a sense of Ambiance® to transform into a home.

The Soul of your home





GAS FIREPLACES STANDARD **FEATURES INCLUDE**

- Innovative burner technology provides an extremely realistic ember bed and flame pattern.
- Hand carved and hand painted logs create a natural and balanced appearance in the firebox.
- Latest fire management technology includes your choice of the «standing pilot» or the «intermittent pilot system».
- Certified and safety tested by top agencies in North America, including CSA and ANSI.
- Sold and installed by the very best network of Fireplace Stores in the country!
- Products are manufactured in Beautiful British Columbia Canada using components made in the USA, Canada, Germany and Italy.